

NRCD-NRCV

DIRECT EXPANSION AIR CONDITIONING UNITS FOR RACKS WITH HIGH DENSITY AND WITH COMPRESSORS DC INVERTER



NRCD	0100			0260			0400			0450				
Capacity ratio	%	Min	50%	Max	Min	50%	Max	Min	50%	Max	Min	50%	Max	
		Inlet air conditions 30°C - 35% r.h.; Condensing temperature 45°C												
Total cooling capacity	kW	2.6	7.7	12.6	8.1	18.2	26.5	13.4	29.6	42.1	16.6	34.4	48.1	
SHR	-	1.0	1.0	1.0	1.0	1.0	1.0	1.0	1.0	1.0	1.0	1.0	1.0	
EER of the refrigerating cycle	-	4.9	5.2	4.3	5.4	4.6	3.7	5.6	4.8	3.9	6.2	4.8	3.7	
		Inlet air conditions 35°C - 30% r.h.; Condensing temperature 45°C												
Total cooling capacity	kW	2.6	7.7	13.3	9.0	20.1	28.9	14.8	32.6	46.7	18.3	37.8	52.4	
SHR	-	1.0	1.0	1.0	1.0	1.0	1.0	1.0	1.0	1.0	1.0	1.0	1.0	
EER of the refrigerating cycle	-	4.9	5.2	4.5	6.0	5.1	4.1	6.2	5.3	4.4	6.8	5.3	4.1	
Evaporator air flow rate	m3/h	1350	2025	2700	2500	3750	5000	4500	6750	9000	4500	6750	9000	
Total Power Input	kW	0.6	1.6	3.2	1.6	4.2	7.8	2.8	7.7	13.4	3.1	8.6	15.7	
Total Input Current	А	2.9	8.0	15.4	2.5	6.7	12.5	4.4	12.4	21.5	4.9	13.9	25.1	
Electrical power supply	V/-/Hz		230/1/5	0	400 / 3+N / 50									
Dimensions (L x H x D)	mm	300	x 2000 x	1200	600 x 2002 x 1200									
NRCV					02			240		0330				
Capacity ratio	%	% Mi		50%	Max	Mi	Min 5		Max	Min	5	0%	Max	
		Inlet air conditions 30°C - 35% r.h.; Condensing temperature 45°C												
Total cooling capacity	kV	N S	3.7	8.8	13.3	8		17.7	25.7	11.5	2	3.2	35.6	
SHR	-	. .	1.0	1.0	1.0	1.0	D	1.0	1.0	1.0	(0.9	0.9	
EER of the refrigerating cycle	-	. {	5.3	5.2	4.3	5.	5	4.7	3.8	4.6	:	3.7	3.5	
		Inlet air conditions 35°C - 30% r.h.; Condensing temperature 45°C												
Total cooling capacity	kV	N S	3.7	9.2	14.9	8.8	8	19.6	28.3	12.7	2	6.7	38.6	
SHR	-	. .	1.0	1.0	1.0	1.0	D	1.0	1.0	1.0	1.0		0.9	
EER of the refrigerating cycle	-	- 5		5.5	4.8	6.	1	5.2	4.2	5.6	4	4.5	3.8	
Evaporator air flow rate	m3	m3/h 15		550 2325		265	50	3975	5300	2650	3	975	5300	
Total Power Input	kV	N (0.8	1.9	3.4	1.0	6	4.2	7.6	2.5	(6.3	11.1	
Total Input Current	A	A 3.8		9.0	16.8	3.	1	7.9	14.7	4.5	1	1.4	20.3	
Electrical power supply V/-/H		/Hz	z 230 / 1 / 50											
Dimensions of indoor unit $(L \times H \times D)$ mm		m					300x2000x1200							
Dimensions of outdoor unit (L x H x D) mm		m	1270x882x463				1565x1275x605				1965x1490x950			

Also available with 60 Hz power supply



HIREF S.p.A.

www.hiref.it

Viale Spagna, 31/33 35020 Tribano (PD) Italy Tel. + 39 049 9588511 Fax + 39 049 9588522 e-mail: info@hiref.it **HiRef S.p.A.** reserves itself the right, at any time, to make changes deemed necessary for the purpose of improving its products with no advance notice. The reproduction, including in partial form, of this catalogue is prohibited without the written authorisation of HiRef S.p.A

© Copyright HiRef S.p.A. 2019



HF65000332 Rev.B

DIRECT EXPANSION AIR CONDITIONING UNITS FOR HIGH-DENSITY RACKS WITH DC INVERTER COMPRESSORS



NRCD-NRCV





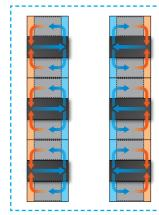


NRCD - NRCV

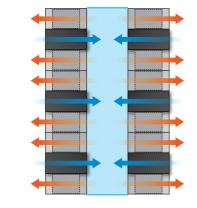
DIRECT EXPANSION AIR CONDITIONING UNITS FOR HIGH-DENSITY RACKS WITH DC INVERTER COMPRESSORS

IN RACK OR IN ROW CONFIGURATION

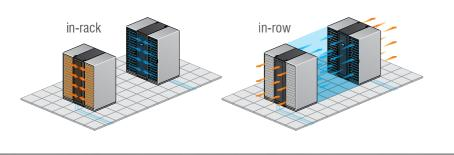
Depending on the rack units cooling mode, which can be made through a cold-aisle/hot-aisle compartment or directly inside the rack itself, the NRC range is available in two different configurations:



• the "In Rack" configuration, where a closed circuit is created between the rack cooler and the rack unit.



• the "In Row" in which cold air is released into the "cold aisle" to each rack cabinet and hot air is taken in by suction by the rack cooler from the surrounding environment.



SENSOR BLOWER

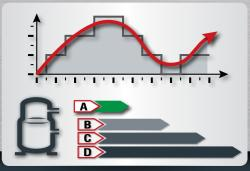


Sensor Blower®

Hiref Sensor Blower® allows air temperature measurements in the hot part (unit return) with the fans off; this ensures fast restoration of the set-point, precision control of the temperature and, above all, no wasteful use of electricity.

NRCD REMOTE CONDENSEE

EFFICIENCY AND PRECISION



The integrated microprocessor allows, as the thermal load changes, the combined modulation of the air flow rate through control of the EC fans (standard feature) and of the cooling capacity through the frequency management of the DC inverter compressors (standard feature). This allows not only a very accurate control of the ambient thermohygrometric parameters, but also the highest energy savings at partial loads.

The rack coolers of the **NRC** range by HiRef represent the ideal solution for the cooling of Rack units in small-and medium-sized Data Centers, where accurate control of the ambient thermohygrometric parameters is requested 24 hours a day. They are particularly suited for small installations where a chiller cannot be used or where the surrounding constraints do not allow water in the server room. The internal design and choice of components are exclusively aimed at obtaining high levels of energy efficiency, in order to minimise the operating costs of the entire system.

SAFETY IN THE SERVER ROOM



All models of the NRC range are factory-fitted with DX coils with hydrophilic treatment of the fins. The particular coating, combined with proper design of the air flow passage velocity, encourages condensate collection during the dehumidification process, thus avoiding water drops being dragged outside of the unit.



- » Refrigerant R410A
- » EC fans as standard feature
- » Humidifying and dehumidifying function
- » Refrigerant connections from the top or bottom of the unit
- » Double stainless steel condensate drip tank
- » BLDC Twin Rotary high performance compressors as standard equipment



The internal design and the special way in which the components are arranged allow the use of an evaporating coil with large heat exchange surface. Nevertheless, the footprint

OHiRef

G

of the unit stays small, taking full advantage of the space taken up in the server room.